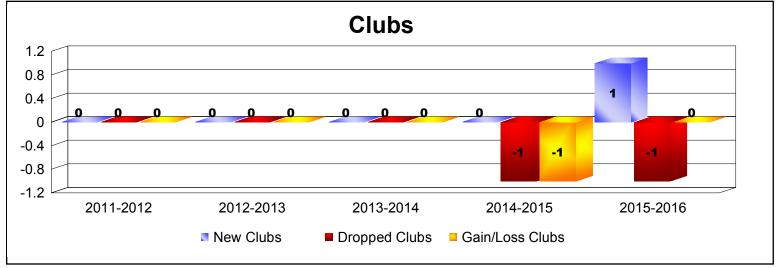
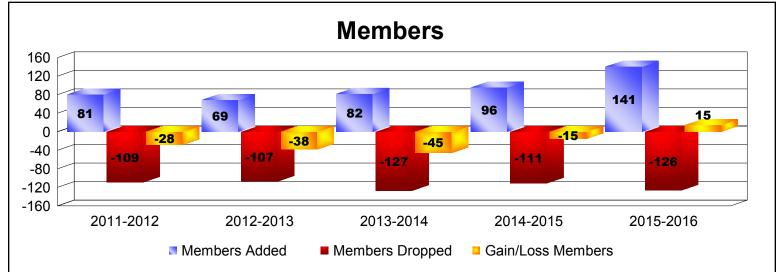
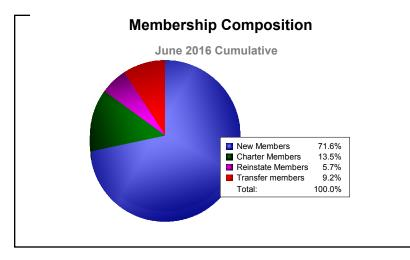
District 24 E

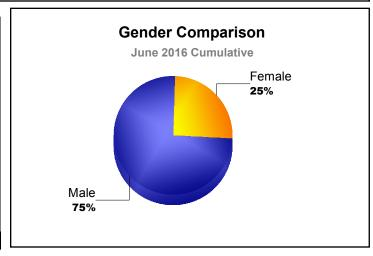
As of June 2016 Cumulative

Year	New Clubs	Dropped Clubs	Gain/ Loss Clubs	New Members	Charter Members	Reinstate Members	Transfer Members	Total Member Added	Total Members Dropped	Gain/ Loss Members
2011-2012	0	0	0	74	0	0	7	81	-109	-28
2012-2013	0	0	0	65	0	1	3	69	-107	-38
2013-2014	0	0	0	75	0	4	3	82	-127	-45
2014-2015	0	-1	-1	89	0	7	0	96	-111	-15
2015-2016	1	-1	0	101	19	8	13	141	-126	15
Average	0	0	0	81	4	4	5	94	-116	-22









MBR0065 Page 1 of 1 9/15/2016 10:46:11AM